Installation Guide:

1. Step 1:

Download Extension and place inside your Project root/app/code/

2. Step 2:

 In magento root directory run the following commands using the command line:

```
php bin/magento setup:upgrade
php bin/magento setup:static-content:deploy
```

3. Step 3:

Enable Extension using this Command:
 php bin/magento module:enable MageCaptain_AnytimeReindex

4. Step 4:

• That's it, you're done.

Description:

MageCaptain develop Any Time Reindex Extension to helps storekeepers to refresh individual or all lists physically directly from the administrator backend effectively as opposed to running the command line. This Extension permits administrators to Reindex information from the backend whenever without assistance from a Developer or Coder.

How to Use:

Admin panel

⇒ Global Configuration:

Setup Global Configuration this way:

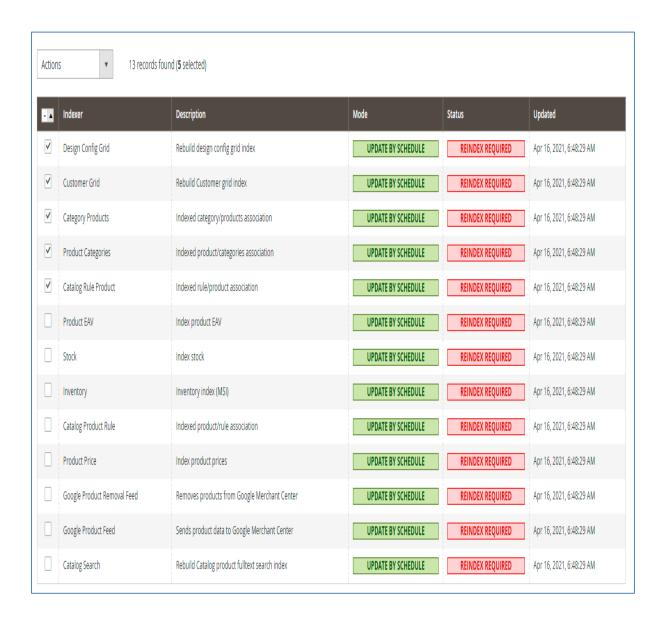
Admin => Menu => Store => Configuration => Magecaptain => Magecaptain Anytime Reindex

General Setting		\odot
Enable [store view]	Yes	▼
	Enable extension on frontend	

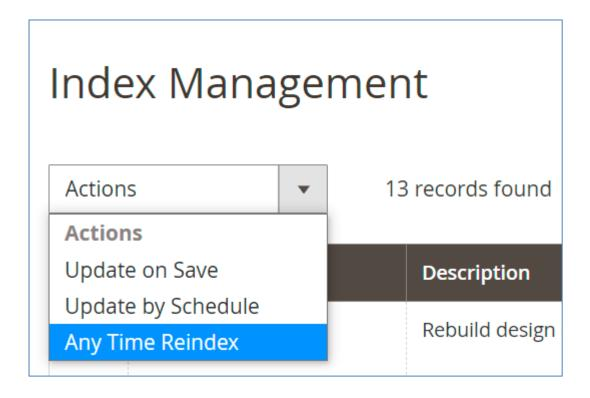
⇒ Reinex from Backend:

Do Reindex from this way:

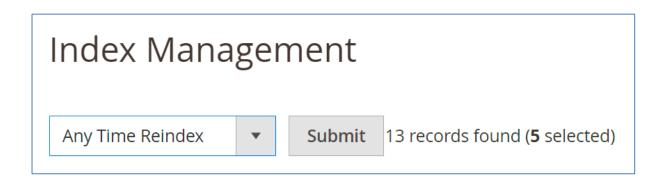
Admin => Menu => System => Tools => Index Management Select All or Check option from Grid which you want to Reindex.



And then Select Any Time Reindex option from Action Dropdown.

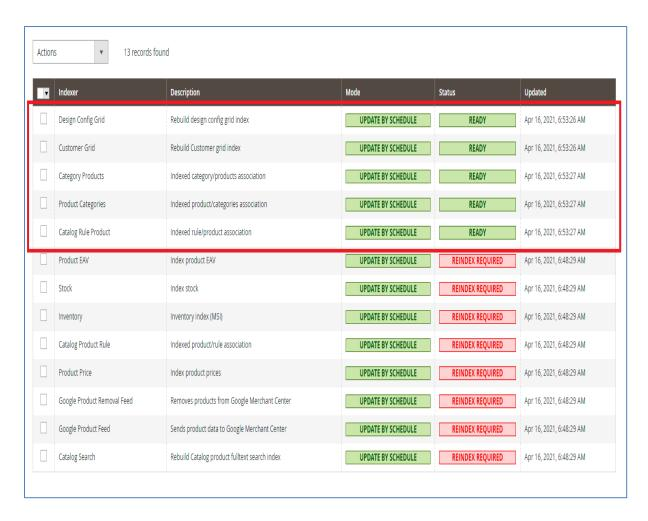


And then Click on Submit Button.



After this Selected Index automatically Reindex and it show with **Status = Ready**.

You can also Reindex all Indexer together with selecting **Select all** option.



Features:

General Feature:

- Easy to Setup Extension.
- Reindex data without command lines.
- Easy to Manage at Backend.
- Easy and Simply Reindex Process.
- No need to open command line.